Please sort waste properly and place it at the designated location (your local Garbage Collection Point) by 8:00 a.m. on collection day.

A Guide for Recycling and Disposal of **Household Waste** Separation of Waste **Disposal Methods** Other Examples Major Examples -Use the special plastic bags (sold at supermarkets & other shops in Tottori Food scraps, paper, cloth/leather/rubber/wood products, • Belts (*2) Boots Bamboo skewers Burnable plants etc.: Masks Tennis balls City) for Burnable Waste. Diapers (*5) · Fireworks/ · Baseball balls Waste Soy milk cartons matches (*8) and gloves Ash (*8) Grass & fallen 可燃ごみ指定袋 (Twice a week) Clothing Garden tree Bags (*2) Rubber bands Desiccants leaves sake, are 'Burnable Waste', not recyclable. Food scraps Cooking oil branches (*4) Mon / Tue / Wed / Thu / Fri / Sat Erasers · Disposable hand Beaded cushions (*9) Hoses warmers -Tie the top of the bag and Freezer Mon / Tue / Wed / Thu / Fri / Sat Pencils Candles take it to your local Garbage burnable waste bag. Collection Point. -Use the special plastic bags (sold at supermarkets & other shops in Tottori City) for Recyclable Plastics Items made of only plastic plus containers and packages Pudding cups

Snack/sweet bags

(aluminum coated

bags with the 📆 symbol)

Plastic food

symbol for beverages and liquid seasoning:

Recyclable **Plastics**

(Once a week) Mon / Tue / Wed / Thu / Fri

-Tie the top of the bag and take it to your local Garbage Collection Point.

-Put them directly into the Container for Recyclable Glass Bottles and Cans at your local Garbage Collection Point. Do not use plastic bags.

-Put them into the Container for PET Bottles **PET Bottles** at your local Garbage Collection Point.

(Once a week) Mon / Tue / Wed / Thu / Fri

Recyclable Glass Bottles and Cans


(Once a week) Mon / Tue / Wed / Thu / Fri

-Place directly into the

Container for Non-burnable Small Waste at your local Non-burnable **Garbage Collection Point. Small Waste** Do not put them in plastic bags, except for glass and other dangerous waste (*1).

Mon / Tue / Wed /

(Once a week)



-Sort the paper into newspaper, Recyclable Paper cardboard, and books & with string and place them at (Once a month)





Hazardous Waste (Once a week)

1st / 2nd / 3rd / 4th

Mon / Tue / Wed / Thu / Fri



tubes, and Mercurycardboard box. containing Products

(Once a month)

1st / 2nd / 3rd / 4th Mon / Tue / Wed / Thu / Fri -Put batteries into transparent or semitransparent plastic bags. -Put fluorescent tubes into a -Place them at your local Garbage Collection Point.

Hazardous Waste at your local

Garbage Collection Point. Do

not use plastic bags.











with the $\{\mathcal{F}_{\overline{s}}\}$ symbol:

Plastic bottles with the

酒

Tableware

Cosmetic

Newspaper

Spray cans (*1)

∘Batteries (*1)

bottles

cartons

Shampoo

Glass bottles and cans for food and beverages:

(length, width, height, or diameter) of less than 50 cm (*2):

Glass (*1)

Saucepans

Cardboard (*1)

Hazardous items that can cause fire:

Portable gas

Non-burnable items excluding anything that can be recycled and 'Batteries,

Fluorescent tubes, and Mercury-containing Products', with any dimension

Metal caps

AHHHH.

Toasters

Books and

Umbrella

Dry cell batteries 90





Button/coin batteries

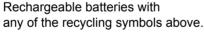
Vacuum cleaners (*1) Bicycles (*1)

Bed frames

Mattresses



Lighters (*1)



Items with any dimension (length, width, height, or diameter) of 50 cm or more:

Products with built-in rechargeable batteries

that cannot be removed

Microwave

Sofas

ovens

Fluorescent tubes (straight or round types)

LED straight tubes (Note: LED light bulbs are 'Non-burnable Small Waste'.)

• Electric fans (*1)

Desks/chairs

Bookshelves

Cupboards

Fishing rods

· Golf bags

FAXs

Radios

removed

monitors

Tofu containers

Food storage containers

Toys made of plastic

Plastic planters

dressings, etc.)

· Aluminum foil

· Water purifiers

Rice cookers

Food mixers

pumps (*2)

Metal scouring pads

· Battery-powered refueling

· LED light bulbs (Note: LED

and Mercury-containing

Products' category.)

Computer keyboards

Inserts and flyers

♦ Books and magazines

Books, magazines,

Examples of products with

Electronic cigarettes

Electric toothbrushes

Electric shavers

Handy fans

Cardboard (*1)

and postcards

built-in rechargeable

Newspaper, etc.

Newspaper

○Cardboard

batteries (*2):

∘Fluorescent tubes (*2)

straight tubes fall under the

'Batteries, Fluorescent tubes,

Kettles

Bottles for water servers

· Polyethylene tanks (with lids removed)

Note: The containers below are 'Recyclable Plastics', not PET.

Non-food containers (e.g. shampoo, detergent, cosmetics,

Glass bottles: Up to the size of a 1.8L bottle with 395 mm (H)

• Cans: Up to the size of a milk can (about 20 cm (H) x 15 cm (D))

Portable stoves

Ceramic flower pots

18L drums

Scissors

Golf balls

Binoculars

Irons

Clocks

Hand mirrors

Electrical cords

· Battery chargers

· Containers made of

Paper cartons^(*2)

· Mobile batteries

Smartphones (*3)

consoles

Wireless earphones

· Rechargeable game

paper/wrapping paper

· Audio-visual

equipment

Notes/leaflets

Flower vases

Note: Bottles/cans exceeding the above sizes are

classified as 'Non-burnable Small Waste'

Containers for edible oils and fats (e.g. cooking oils,

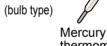
· Plastic bags

Styrofoam

Plastic caps

Lightbulbs

Large confectionery



Mercury



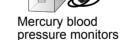
Kotatsu



Tatami mats

· Long laundry hanging

• Products with mercury (*3)



Notes on Disposal

*1: Thoroughly drain food scraps before disposal *2: Remove as many metal parts as possible from the bags before disposal.

*3: Solidify the oil, or absorb it in paper towel or cloth before disposal

*4: Pruned branches with a diameter of 3 cm or less and a length under 50 cm can be disposed of without a designated bag if tied in bundles with string. (Two bundles maximum per disposal.)

*5: Remove solid waste from diapers before disposal. *6: Paper cartons with silver-colored lining, such as those for soy milk and

*7: Break the bamboo skewers in half before disposal *8: Dampen fireworks, matches, and ash with water and dispose of them in

small amounts at a time.

*9: Seal microbead products in a plastic bag before putting them in the

-Rinse dirty items to remove solids. Be sure to empty (cut open if needed) and wash mayonnaise and other tube type containers. -Do not double-bag your waste by placing it in a plastic bag before putting it in

-Remove caps and lids from the waste. Metal caps and lids should be

disposed as 'Non-burnable Small Waste'.

*1: Remove the pumps from shampoo containers and dispose of them as

'Non-burnable Small Waste' -Rinse the inside of the PET Bottles and remove labels and caps before disposal. The labels and caps are 'Recyclable Plastics'

-Colored or squeezed PET Bottles are also collected as 'PET Bottles' -Dispose of PET Bottles that have been altered (i.e. cut or used for crafts) as 'Recyclable Plastics'.

Collection Point, please put them in a transparent or semi-transparent bag and place them at the Collection Point.

-Do not put glass bottles or cans in a bag

-Dispose of broken bottles and dirty cans as 'Non-burnable Small Waste'. -If the plastic part at the top of the bottle is difficult to remove, you can dispose

of the bottle with the plastic still attached.

-Remove greasy stains, food scraps, and burnable parts as much as possible. -Batteries must be removed before disposal. Dispose of the removed batteries

as 'Batteries, Fluorescent tubes, and Mercury-containing Products'.

collection boxes. *1: For safety, put broken glass, knives, or other dangerous items in a transparent

50 cm or longer. (Note: Golf clubs with a length of 50 cm or more are 'Oversized Waste'.)

-It is recommended to participate in group collections for Recyclable Paper

 Various printed *1: Fold and tie cardboard before disposal. materials/catalogs

*2: Rinse, dry and flatten paper cartons (e.g. milk and juice). The easiest way to do this is by cutting them open. Note: Paper cartons with silver-colored linings

collection facilities at supermarkets and other stores

*1: Ensure disposable lighters, spray cans, and portable gas canisters are

remaining gas, before disposal. Note: Spray cans and gas canisters can be disposed of whether punctured or not.

body as 'Non-burnable Small Waste', and the batteries as 'Batteries, Fluorescent tubes, and Mercury-containing Products'.

Dispose of smartphones through in-store

*1: Insulate batteries by taping both ends, and place dry same bag for disposal.

disposal

leaked mercury in a transparent container or bag along with the broken pieces. Label the container or bag with 'SUIGIN', 'すいぎん' or '水銀' with an oil-based pen before disposal.

Oversized Waste

(A fee is charged)

the Oversized Waste **Collection Center** (Ōgatagomi Uketsuke Center). Tel: 0857-22-0353 Online application:

-You can either: 1) Ask a home to collect them.

of Home **Appliances** designated (A fee is charged)

-Deposit items in the special collection **Small Electrical** boxes located in 14 places around the city, e.g. any City Hall office, including

and AEON.

at any Garbage Collection Point.



Televisions



dryers



DVD players

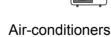
heaters

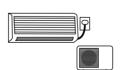
Chest of

drawers













 Skis Tire chains

 Televisions (CRT, LCD, plasma & OLED) Refrigerators/freezers

Washers/dryers

· Electronic dictionaries

Printers, with ink cartridges

· Electronic blood pressure

Electronic clocks

· Air-conditioners (Indoor and outdoor units)

bars (monohoshi-zao) Futons Carpets

-To dispose of significant amounts of waste, such as during a move, contact a company licensed for collecting and transporting of non-industrial waste. -Another option: you can sort your oversized waste into burnable and non-burnable categories and take them directly to appropriate Waste

Treatment Facility listed below. *1: Even is disassembled, the parts will not be accepted at any garbage collection point

-You can either: 1) Request the retailer from which you purchased the appliance or where you are buying a new one to collect it.

–Applications can be made for up to 5 items at a time.

2) Pay the recycling fee at a post office (note: there will be a money transfer fee), and then take the appliance to one of the following collection points. • Tottori branch office of Hinomaru Seino Transportation (Tel: 0857-28-2221)

Tottori branch office of Okayamaken Freight Transportation

-Note that once put into the collection box, items cannot be returned.

(Tel: 0857-23-0411) you can apply for collection at the Oversized Waste Reception Center.

Note: If you are unable to take your home appliances to either of these offices,

-Remove dry cell, button & rechargeable batteries before depositing. If batteries

*1: For PCs, laptops, tablets, and mobile phones, it is recommended to utilize the

cannot be removed from a product, deposit it with the batteries still attached.

-Do not deposit items categorized as 'Specific Kinds of Home Appliances' or

[Opening hours]

manufacturer's or retail outlet's recycling service.

–Erase all personal data from devices.

(No fee)

garbage

Appliances

Large Amount of Waste (due to moving, tidying up, clearing a deceased estate, etc.) Non-collectable Do not place large amounts of waste, such as those generated from moving, tidying up, trimming garden trees, clearing deceased estates and other activities,

Non-collectable or non-carry-in waste

Medical/Hazardous/Commercial (industrial) Waste Do not leave any medical waste, hazardous waste (flammable or with a strong odor), or

[Commercial Waste] • Aze sheets (long plates to protect ridges between rice paddies)/mulching sheets

o Construction debris o Fishing nets o Fishing lights

[Medical Waste] o Insulin syringes o Medical tubes [Hazardous Waste]

Smoke candles

Poisonous substances

Hard-to-Handle Waste: Waste that cannot be disposed of at a Waste Treatment Facility

 ○ Tires
 ○ Vehicle batteries
 ○ Vehicle parts ○ Motorcycles ○ Fire extinguishers ○ Paint Water heaters • Pianos/organs o Safes (fireproof) Surfboards

[Treatment Methods] You can either:

1) Take the items directly to the appropriate Waste

Treatment Facility (Burnables/Non-Burnables). 2) Ask a company licensed for collecting and transporting, and/or disposing of non-industrial waste to remove them.

2) Request a company licensed for collecting and transporting, and/or disposing of nonindustrial/industrial waste to collect and/or dispose



1) Request the supplier of the product or a specialized company to collect the waste. 2) Request a company licensed for collecting and transporting, and/or disposing of non-industrial/industrial waste to collect and/or dispose of it.

The Waste Treatment Facility for Burnables, where you can directly bring burnable waste for disposal:

fluorescent tubes

Limpiar INABA

2220, Fushino, Tottori City

Electronic thermometers

Car navigation systems

USB flash drives

· Remote controls

Laptops (*1)

Cords

925, Yamate, Kawahara-cho, Tottori City [Contact telephone numbers] Weekday: 0857-26-0596

Tottori Prefecture Eastern Environmental Clean Center

Saturday: 8:30-12:00 **[Fee]** 120 yen per 10 kg

Monday to Friday: 8:30-16:30

The Waste Treatment Facility for Non-Burnables, where you can directly bring non-burnable waste for disposal: [Opening hours]

[Contact telephone numbers] Tel: 0857-59-1802

Monday-Friday: 8:30-12:00, 13:00-16:00 The 2nd and 4th Saturday: 8:30-11:30 (Fee) 390 yen per 10 kg

Public Environment Division (2nd floor of the Main Building of the City Hall)

Citizens' Welfare Division, ____ **Branch Office**

Please fill in the area you live in as well as the Branch Office name and phone number of the Citizens' Welfare Division of your area.

April, 2024

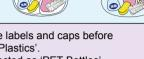


























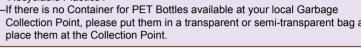












and plastic ones are 'Recyclable Plastics'.

-Small home appliances can be disposed in the 'Small Electrical Appliances'

*2: All types of umbrellas, walking sticks, refueling pumps, and 'ground golf' and gateball sticks are classified as 'Non-burnable Small Waste', even if they are

completely emptied, either by using them up or safely releasing any

*2: For products with removable rechargeable batteries, dispose of the main

cell, rechargeable and button batteries together in the *2: To prevent fluorescent tubes from breaking, put them

*3: If a mercury-containing product breaks, collect any







oogatagomi.com appliance retailer

https://www.tottori-

2) Take them to a collection point.

the Branch Offices.



Gas cylinders, spray cans and lighters that haven't been emptied

Fertilizer bags o Agricultural chemicals o Agricultural equipment (grass cutters, sprayers, etc.)





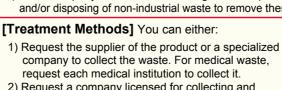
Electrical appliances small enough to fit through a slot (20 cm (H) x 40 cm (W)):





Shavers





[Treatment Methods] You can either:

Contact for treatment of fire extinguishers:

Saturday, Sunday, and Holidays: 0858-85-3010

For more information, please contact:

area Tel:

-Rinse the inside of glass bottles and cans before disposal. Do not crush the cans.

-Remove caps and lids. Metal caps and lids are 'Non-burnable Small Waste'

container or bag before disposal

organized by neighborhood associations (chōnaikai), or to use in-store

(such as those for soy milk and sake) are classified as 'Burnable Waste'.

in a cardboard box or other protective container before

Specific Kinds

commercial waste (both non-industrial and industrial) at any Garbage Collection Point.

o Waste oil (machine oil/ cooking oil from restaurants)



Fire Extinguisher Recycle Promotion Center (Tel:03-5829-6773)

Tottori area Tel: 0857-30-8084